## Fiscal Year 2012 Budget Governor Pat Quinn, State of Illinois



February 16, 2011

## **ILLINOIS WORKING**

#### Stabilizing Our Budget Creating Jobs for Today & Tomorrow



### TABLE OF CONTENTS

- 3 Progress & Achievements
- 5 The Governor's Priorities
- 8 The Keys of Budget Stability
- 11 Outcome #1: Education
- 13 Outcome #2: Economic Development
- 15 Outcome #3: Public Safety and Regulation
- 17 Outcome #4: Human Services
- 20 Outcome #5: Quality of Life
- 22 Outcome #6: Government Services
- 24 The Introduced Budget



### **PROGRESS & ACHIEVEMENTS**

#### THE PLAN ONE YEAR AGO





### **PROGRESS & ACHIEVEMENTS**

#### Jobs growth

- Capital program
- Unemployment decrease of 1.7% in 2010
- Employment increase of 46,300 jobs in 2010

#### Long-term cost savings

- Medicaid reform
- Pension reform

#### Federal assistance

- Enhanced Medicaid match
- Education funding

#### Enhanced revenues

 Individual and corporate income tax increases

#### Budget stability

 Achieved only through continued reform and spending restraint



### **GOVERNOR'S PRIORITIES**

#### Jobs

 Continue creating jobs with companies like Ford, Navistar, Mitsubishi, Chrysler and Boeing

#### Paying the bills

 Return to normal payment cycle to keep vendors stable and people working

#### Education improvement and funding

 Raise achievement levels to develop students who are college- and career-ready



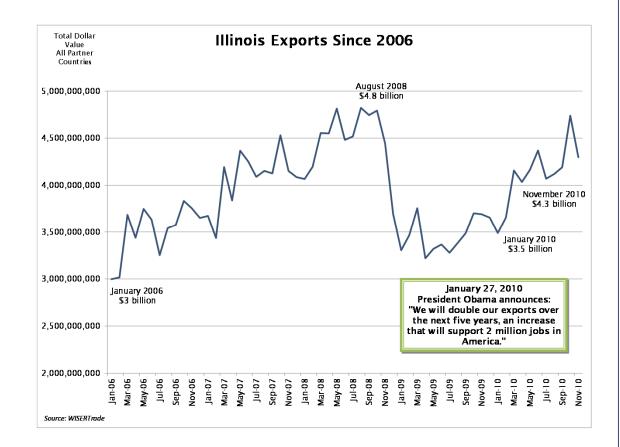
#### **GOVERNOR'S PRIORITIES**

# Global competitiveness

 Strengthen our position as the largest inland exporter

## Ongoing capital investment

 Address deferred maintenance & IT modernization while creating jobs





### **GOVERNOR'S PRIORITIES**

#### Healthcare costs

Control costs amid growing demand

#### Rebalancing the social safety net

• Provide coordinated care while restraining costs

#### Unfunded pension liability

Work for additional reforms

#### Implementing budget reforms

Get results while living within available revenues and spending caps



THE KEYS OF BUDGET STABILITY

ECONOMIC GROWTH PAYING BILLS ON TIME SPENDING REFORM BUDGETING FOR OUTCOMES

### The Keys of Budget Stability

#### **Budgeting for Outcomes**

- New approach to budgeting
- Budgeting based on results, not prior funding
- Four steps of Budgeting for Outcomes
  - 1. Establish goals
  - 2. Allocate resources
  - 3. Monitor performance
  - 4. Evaluate outcomes



### THE KEYS OF BUDGET STABILITY

#### **Performance Metrics**

- Essential to budget reform
- Provide benchmarks that allow us to measure progress toward achieving statewide goals



• Agencies will develop more dynamic metrics as Budgeting for Outcomes is implemented

### OUTCOME #1: EDUCATION

# Providing a quality education and opportunities for growth

- Invest in early childhood education
  - Begin at birth to provide the foundation that children need to learn



- Support programs that assure welltrained, highly qualified teachers and principals
- Expand MAP grant support for community college students
- Focus funding on classrooms, not administration



### **OUTCOME #1: EDUCATION**



- Early Childhood Education (ISBE)
- MAP, Focus on Community College Students (IBHE)
- General State Aid (ISBE)



- Reduce State Support for Regular School Transportation (ISBE) - \$95M
- Eliminate State Subsidies for Regional Office of Education (ISBE) \$14M
- Reduce Administrative Costs by Consolidating School Districts (ISBE)—*Savings to be realized in future years*

### OUTCOME #2: ECONOMIC DEVELOPMENT

Growing the jobs of today while working to create the global industries of tomorrow

- Attract and retain Illinois employers
- Invest in job training to improve workforce skills
- Strengthen international commerce



### OUTCOME #2: ECONOMIC DEVELOPMENT



- Support Entrepreneurship and Innovation
- International Trade Office Reorganization (DCEO)
- Job Training Programs (DCEO)



- Reduce Administrative Subsidies for Soil and Water Conservation Districts (Agriculture) -\$600k
- Do Not Fund National High School Rodeo Finals (Agriculture) -\$300k

Reflects General Revenue Funds only

### OUTCOME #3: PUBLIC SAFETY & REGULATION

# Protecting businesses and residents from crime, catastrophe and wrongdoing

- Operate enhanced Nursing Home Identified
   Offender Program
- Rebid medical services for inmate population
- Train new prison guards
  - Reduce overtime and achieve savings
  - Improve safety by increasing inmate to staff ratio



### OUTCOME #3: PUBLIC SAFETY & REGULATION



- Operation Ceasefire (DOC)
- Nursing Home Identified Offender Investigations (ISP)
- Lincoln's ChalleNGe (DMA)
- Boot Camps (DOC)



- Eliminate Franklin County Methamphetamine Project (DOC) -\$1.5M
- Do Not Fund New State Police Officer Training (ISP) \$10M
- Eliminate Administrative Contract for Shared Services (DOC) - \$1M

### OUTCOME #4: HUMAN SERVICES

Protecting our children, veterans, poor, disabled, elderly and sick

- Increase long-term care consumers served in community settings
- Provide more comprehensive surveying at nursing homes
- Federal match for children at 200-300% of federal poverty level—awaiting federal approval
- Fill LaSalle Veterans Home
  - Open new wing and fully staff

### OUTCOME #4: HUMAN SERVICES



### Unified budgeting

- Appropriations for long-term care services will be jointly managed by DHS, DHFS and Aging
- Assure tax dollars are spent efficiently to meet the longterm care needs of older adults and people with disabilities



### OUTCOME #4: HUMAN SERVICES



- Support Childcare, Home Services Programs and Community Care (DHS/Aging)
- Elder Abuse and Neglect Investigation Program (Aging)
- Differential Response Program (DCFS)
- Aftercare (DJJ)



- Eliminate Illinois Cares Rx (HFS) \$107M
- Reduce Medicaid Rates (HFS) \$552M
- Eliminate Circuit Breaker (Aging) \$24M
- Do Not Fund New Field Office Staff for Caseload Administration (DHS) *-\$53M*



### OUTCOME #5: QUALITY OF LIFE

Maintaining our cultural and natural resources

- Increase tourism at state historic sites and museums
- Expand seasonal staffing at state parks to reduce overtime





### **OUTCOME #5: QUALITY OF LIFE**





- Do Not Fund Conservation Police Class (DNR) \$2M
- Do Not Fund Wildlife Prairie State Park Operations (DNR) • -\$750K

**Reflects General Revenue Funds only** 

### OUTCOME #6: GOVERNMENT SERVICES

# Making government more efficient and effective

- Implement Budgeting for Outcomes
- Streamline employee group insurance operations
- Continue tax enforcement initiatives
- Continue to cut costs in state operations



### **OUTCOME #6: GOVERNMENT SERVICES**



- Expand Upward Mobility (CMS)
  Increase Hardship Refunds (DOR)



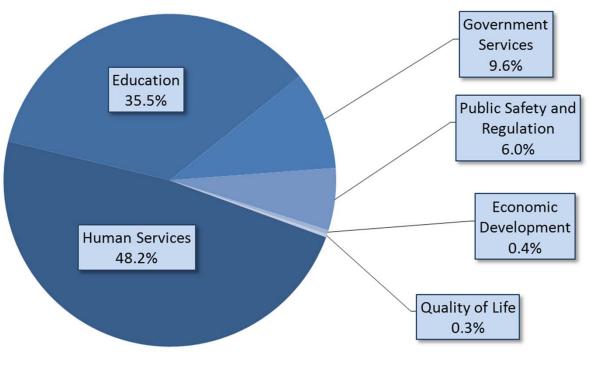
- Reduce Operations Expenditures through Fleet Modernization (CMS)
- Reduce Leased Office Space (CMS) ullet

**Reflects General Revenue Funds only** 



### THE INTRODUCED BUDGET

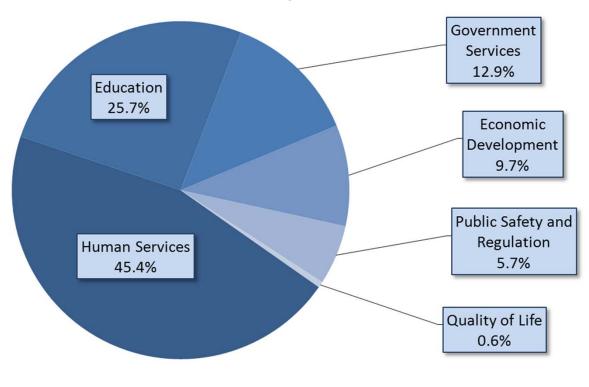
#### FY12 General Funds Operating Appropriations by Outcome—\$26.9





### THE INTRODUCED BUDGET

#### FY12 All Funds Operating Appropriations by Outcome—\$52.7





### THE INTRODUCED BUDGET

,382,000,000
,382,000,000
,818,000,000
,436,000,000

\*Spending cap includes all appropriated funds